## Level measuring instruments





### Contents

WIKA product lines	3
Measurement via communicating chambers	4
Continuous in-tank measurement	10
Measurement of switch points in the tank	12
Submersible pressure transmitters	16
Customer-specific versions	17
Accessories	18
Technical information	19
WIKA worldwide	20

## Ability to meet any challenge

As a family-run business acting globally, with over 7,900 highly qualified employees, the WIKA group of companies is a worldwide leader in pressure and temperature measurement. The company also sets the standard in the measurement of level and flow, and in calibration technology. Founded in 1946, WIKA is today a strong and reliable partner for all the requirements of industrial measurement technology, thanks to a broad portfolio of high-precision instruments and comprehensive services. With manufacturing locations around the globe, WIKA ensures flexibility and the highest delivery performance. Every year, over 50 million quality products, both standard and customer-specific solutions, are delivered in batches of 1 to over 10,000 units. With numerous wholly-owned subsidiaries and partners, WIKA competently and reliably supports its customers worldwide. Our experienced engineers and sales experts are your competent and dependable contacts locally.



**Efficient logistics** 



Fully automatic production



Certified calibration laboratories

## **WIKA product lines**

The WIKA programme covers the following product lines for various fields of application.

### **Electronic pressure measurement**

WIKA offers a complete range of electronic pressure measuring instruments: pressure sensors, pressure switches, pressure transmitters and process transmitters for the measurement of gauge, absolute and differential pressure. Our pressure measuring instruments are available in the measuring ranges 0 ... 0.6 mbar to 0 ... 15,000 bar. These instruments come supplied with standardised current or voltage output signals (also intrinsically safe per ATEX or with flameproof enclosure), interfaces and protocols for various field buses. Whether ceramic thick film, metal thin film or piezo-resistive, WIKA is the leading manufacturer worldwide that develops and produces the full range of today's leading sensor technologies.

### Mechatronic pressure measurement

As a result of the almost unlimited options for different combinations of mechanical and electrical connections, an extraordinary range of instrument variants is possible. Various digital and analogue output signals are also available for these measuring instruments.

For our measuring instruments we use latest sensors, tested in automotive applications millions of times over. They work without any kind of mechanical contact, consequently they are wear-resistant, and there's absolutely no influence on the mechanics.

### **Mechanical pressure measurement**

Indicating pressure gauges for gauge, absolute and differential pressure with Bourdon tube, diaphragm or capsule pressure elements have been tested millions of times over. These instruments cover scale ranges from 0 ... 0.5 mbar to 0 ... 7,000 bar and indication accuracies of up to 0.1 %.

### **Diaphragm seals**

WIKA diaphragm seals, mounted with pressure gauges, pressure transducers, pressure transmitters etc., are recognised and valued internationally for the most difficult of measuring tasks. The measuring instruments can therefore be used at extreme temperatures (-130 ... +400 °C), and with aggressive, corrosive, heterogeneous, abrasive, highly viscous or toxic media. The optimal diaphragm seal designs, materials and filling media are available for each application.

### **Electrical temperature measurement**

Our range of products includes thermocouples, resistance thermometers (also with on-site display), temperature switches as well as analogue and digital temperature transmitters for all industrial applications. Measuring ranges from -200 ... +1,600 °C are covered.

### Mechatronic temperature measurement

As a result of the integration of switch contacts and output signals into our mechanical temperature measuring instruments, we can offer a wide variety of combined instruments. With switch contacts the pointer position triggers a changeover. Electrical output signals are realised via an additional, independent sensor circuit (resistance thermometer or thermocouple).

### **Mechanical temperature measurement**

The mechanical temperature measuring instruments work on the bimetal, expansion or gas actuation principle and cover scale ranges from -200  $\dots$  +700 °C. All thermometers are suited for operation in a thermowell if necessary.

### Level measurement

WIKA has a comprehensive range of level measuring instruments available for temperatures up to 450 °C, specific gravity from 400 kg/m<sup>3</sup> and pressure ranges up to 500 bar. This includes standard instruments and customised products.

### **Flow measurement**

Orifice plates, meter runs, flow nozzles, Venturi tubes and pitot tubes are part of our portfolio of primary flow elements and restriction orifices. The wide range of our products is able to cover the majority of industrial applications. Customised solutions can be developed to meet your special needs.

### **Calibration technology**

WIKA offers a broad product range of calibration instruments for the physical units of measurement for pressure and temperature, and for electrical measurands. Numerous patents ensure unmatched performance from many of our calibration instruments. The range of services covers the calibration of pressure and temperature measuring instruments in our accredited DKD/DAkkS calibration laboratories and a mobile service to calibrate your instruments on site.

## **Bypass level indicators**

Continuous level measurement via visual indication of the level without power supply

### Benefits

- Simple and sturdy design
- Level displayed proportional to volume or height
- Pressure- and gas-tight separation between chamber and display/measuring equipment
- Individual design and corrosion resistant materials make the products suitable for a broad range of applications
- Pressure range from vacuum up to 500 bar
- Temperature range up to 450 °C
- Density ≥ 400 kg/m<sup>3</sup>
- Explosion-protected versions
- Interface measurement and overall level from  $\Delta$  density ≥ 100 kg/m<sup>3</sup>

### Options

The following instruments can be attached externally to the bypass level indicator to provide additional functionality:

### Level sensor


These are used for continuous monitoring and recording of the level in connection with external transmitters. They transform the resistance value of the level sensors into a standardised analogue signal that is proportional to the height of the level. 2-wire head-mounted transmitters are available in the versions programmable 4 ...20 mA, HART<sup>®</sup> protocol, PROFIBUS<sup>®</sup> PA and FOUNDATION<sup>™</sup> Fieldbus.

### **Magnetic switches**

They serve to detect the limits of filling levels. They generate a binary signal which can be fed to downstream signalling or control equipment.

### Magnetic roller display with and without scale

Two-coloured, continuous visual indication of the current level without power supply.



## **PLUS** series

Combines the tried-and-trusted bypass with further independent measuring principles

### PLUS

- Guided microwave (TDR)
- Reed measuring chain
- Magnetostrictive
- Limit switch (magnetic, tuning fork)

The wide range of combination possibilities offer a very large application spectrum.

### Benefits

- Compact design
- Only 2 process connections required
- Absolute measuring redundancy possible
- Visual level measurement constantly given
- Up to 3 independent measuring principles possible
- Customer-specific versions

### **Output signals/communication**

2- and 4-wire technology, 4 … 20 mA, HART<sup>®</sup>, PROFIBUS<sup>®</sup> PA, FOUNDATION<sup>™</sup> Fieldbus/DTM/FDT (PACTware<sup>™</sup>)



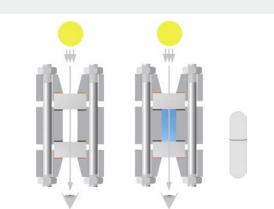


## Sight glass level indicators

For steam generation and the process industry

### Transparent sight glass level indicator

With this level indicator design, the liquid is encapsulated between two transparent sight glasses. This allows the liquid to be looked through and thus provides a clear indication of the level. Transparent level indicators are available in doublecover plate design for pressure ranges up to PN100. They are the most suitable indicators for steam applications above 35 bar, where mica shields have to be used to protect the sight glasses from corrosion by the steam boiler water. They can also be utilised in a great number of other applications, in particular for observing interface layers or liquid colour. A backlighting illuminator can be fitted to the rear to improve visibility.

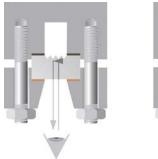


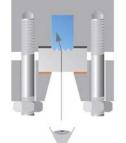
Gas phase (bright), liquid phase (bright), phase boundary (dark)

Operating principle "transparent"

### **Reflex sight glass level indicator**

The principle of the reflex level indicator is based on the reflection of light. In the gas or steam phase, the light is reflected by the prismatic grooves of the sight glass so that bright indication is achieved. In the liquid phase, the light is absorbed, resulting in a dark indication of the level. Reflex level indicators are available in cover box design for pressure ranges up to PN 25 and in cover plate design for pressure ranges up to PN 100. They are the suitable and favourably priced indicators for steam application up to 35 bar and are also suited for numerous applications in the process industry.





Gas phase (bright)

Liquid phase (dark)

**Operating principle "reflex"** 




## **High-precision level measurement**

For liquid media, employing the magnetostrictive measuring principle

### Benefits

- The simple and effective principle of operation is suitable for a very wide range of applications
- Continuous measurement of levels, independent of physical and chemical changes of the liquid such as foaming, conductivity, dielectric, pressure, vacuum, temperature, vapours, condensation, bubble formation, boiling effects, density change
- Signal transmission over long distances
- Simple installation and commissioning, onetime calibration only, no recalibration necessary
- Interface measurement and overall level from  $\Delta$  density  $\geq$  50 kg/m<sup>3</sup>
- Explosion-protected versions
- Functional safety IEC 61508/IEC 61511, SIL-2
- Output signal: 4 ... 20 mA, HART<sup>®</sup>
- Measuring accuracy ≤ 1 mm



## Level sensors

For liquid media, utilising reed measuring chains

### Benefits

- The reliable and proven operation principle is suitable for a very wide range of applications
- Continuous measurement of levels, independent of physical and chemical changes of the liquid such as foaming, conductivity, dielectric, pressure, vacuum, temperature, vapours, condensation, bubble formation, boiling effects, density change
- Signal transmission over long distances
- Simple installation and commissioning, onetime calibration only, no recalibration necessary
- Interface measurement and overall level from Δ density  $\geq 50 \text{ kg/m}^3$
- Explosion-protected versions
- Output signal 4 ... 20 mA, HART®, PROFIBUS® PA, FOUNDATION<sup>™</sup> Fieldbus
- Resolution ≥ 5 mm

- Level displayed proportional to volume or height
- In combination with limit switches, stepless setting of the limit values possible over the entire measuring range
- High repeatability accuracy of the set points
- н. Cable and plug versions

### **FLR-S**

Density:

Stainless steel version





### Plastic version, PP, PVDF, PP



### FLR-H



## **Magnetic float switches**

Sturdy switches for liquid media

### **FLS-S**

Density:

Data sheet:

Stainless steel version, for vertical installation



LM 30.01

### **FLS-P**

Plastic version, for vertical installation

Switch points:	Max. 8 switch points	
Process connection:		
	■ Flange: DIN, ANSI, EN	a a
Guide tube length:	Max. 5,000 mm	
Pressure:	0 3 bar	
Temperature:	-10 +100 °C	
Density:	≥ 400 kg/m <sup>3</sup>	
Data sheet:	LM 30.01	

### **ELS**

### For lateral mounting



Process connection: Threaded pipe connection GE10-LR alvanised steel

	ga
Pressure:	U
Temperature:	-3
Data sheet:	LI

Jp to 6 bar 30 ... +300 °C M 30.03



### **LSD-30**

Electronic level switch, with display



Measuring range:	Sensor length 250, 3
Density:	$\geq$ 0.7 g/cm <sup>3</sup> (NBR flo
Switching output:	1 or 2 (PNP or NP
	Analogue output (
Process connection:	G ¾ A. ¾ NPT

LM 40.01 Data sheet:

oat) PN) (optional)

### **HLS-S**

Stainless steel version, for horizontal installation



Process connection: Flange: DIN, ANSI, EN 0 ... 232 bar Pressure: -196 ... +350 °C Temperature: Density:  $\geq 600 \text{ kg/m}^3$ Material: Stainless steel, titanium Data sheet: LM 30.02

### HLS-P

Plastic version, for horizontal installation



Process connection: Flange: DIN, ANSI, EN Pressure: 0 ... 3 bar -10 ... +80 °C Temperature: Density:  $\geq$  750 kg/m<sup>3</sup> Material: PP Data sheet: LM 30.02

### HLS-M1

Plastic version, with cable outlet



Process connection: I 1/2" NPT	
	(installation in the tank from outside)
	■ G ¼" (installation in the tank from inside)
Pressure:	1 bar
Temperature:	-10 +80 °C
Material:	PP
Electrical	
connection:	Cable
Data sheet:	LM 30.06

### HLS-M2

Stainless steel version, with cable outlet



	(installation in the tank from outside)
	■ G ¼" (installation in the tank from insid
Pressure:	5 bar
Temperature:	-40 +120 °C
Material:	Stainless steel 1.4301
Electrical	
connection:	Cable or connector
Data sheet:	LM 30.06

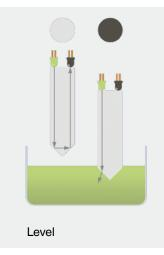
## **Optoelectronic switches**

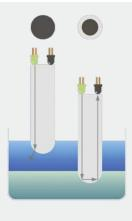
For applications with limited mounting space

### Benefits

- Recording of the level with the cone tip is independent to a large extent of the physical characteristics of the liquids such as density, dielectric constant, conductivity, colour and refractive index
- Detection of interface layers with rounded tip (switch OLS-S)
- The extremely compact design guarantees minimum space requirements and measurement in very small volumes

Operating principle





Interface layer

### OLS-C20

### High-pressure version



Material:	Stainless steel, quartz glass
Process connection:	M16 x 1.5
	■ G ½ A
	■ ½ NPT
Insertion length:	24 mm
Pressure:	0 50 bar
Temperature:	-30 +140 °C
Data sheet:	LM 31.02

### OLS-S, OLS-H

### Standard version , High-pressure version



Material:	Stainless steel, Hastelloy, KM-glass, quartz glass, sapphire, graphite
Process connection:	■ G ½ A
	■ ½ NPT
Pressure:	0 500 bar
Temperature:	-269 +400 °C
Approval:	EX i, overflow control per WHG § 19
Data sheet:	LM 31.01

### OSA-S

### Switching amplifier, for models OLS-S, OLS-H



Output:	1 signal relay, 1 failure relay
Function:	High or low alarm
Time delay:	Up to 8 s
Voltage supply:	AC 24/115/120/230 V
	DC 24 V
Approval:	EX i, overflow control per WHG § 19
Data sheet:	LM 31.01

### OLS-C01

OEM level switch, compact design, standard version



Stainless steel, borosilicate glass
G 3/8", G 1/2" or M12 x 1
Max. 10 bar
-30 +100 °C
LM 31.31

### OLS-C02

 OEM level switch, compact design, with selectable switch length

 With selectable switch length

 With selectable switch length

 Material:

 Stainless steel, borosilicate glass

 Process connection: G 1/2"

 Pressure:
 Max.25 bar

 Temperature:
 -30 ... +100 °C

 Switch length:
 65 ... 3,000 mm

 Data sheet:
 LM 31.32

### OLS-C04

OEM level switch, ompact design, refrigerant version, with transistor output



Material:	Steel, nickel-plated; glass
Process connection:	G 1/2", 1⁄2" NPT
Pressure:	Max. 40 bar
Temperature:	-40 +100 °C
Data sheet:	LM 31.34

### OLS-C05

OEM level switch, compact design, high-pressure version



Material:	Stainless steel, borosilicate glass
Process connection:	: G 1/2"
Pressure:	Max. 25 bar
Temperature:	-40 +150 °C
Data sheet:	LM 31.33

### OLS-C29

Compact design, refrigerant version, with relay output



Material:	Stainless steel, borosilicate glass
Process connection: G 1/2", NPT 1/2, M20 x 1,5	
Pressure:	Max. 42 bar
Temperature:	-30 +120 °C
Data sheet:	LM 31.03

### OLS-C51

Compact design, explosion-protected version



Material:	Stainless steel, borosilicate glass
Process connection	: G 1/2"
Pressure:	Max. 20 bar
Temperature:	-30 +135 °C
Approval:	EX i, overflow control per WHG § 19
Data sheet:	LM 31.04

## Submersible pressure transmitters

Submersible pressure transmitters are available in a wide range of different versions for level measurement on open and closed vessels, tanks, drinking water wells, deep wells and wastewater plants.





#### Further information at www.wika.com

# Individual requirements demand tailor-made solutions

Whether particularly large or highly precise - level measurement is our passion

WIKA is a global market leader in pressure, temperature and level measurement technology. Working together with our customers, we develop comprehensive solutions based on our high-quality measurement technology components, with the solutions ultimately being integrated into their business processes.

Since 2008, WIKA now also offers a wide range of level measuring instruments for temperatures up to 450 °C or pressure ranges up to 400 bar. A major part of the development is applied to individual solutions for the widest variety of applications in the chemical, pharmaceutical, offshore and petroleum, shipbuilding, and food industries, as well as for machine and plant building, water treatment plants and

increasingly for the large environmental engineering sector. Our qualified employees are always dedicated to finding the solution to customer-specific problems. The latest production techniques, no-compromise quality management as well as national and international approvals are further prerequisites for our company's good name.







## Accessories

### **Transmitter**



Compact design

- Simple mounting
- High accuracy (0.05 %)EMC resistant

EEx ia IIC variant available

### Limit value signal transmitter



■ 1 or 2 limit values act on 2 output relays

Test jacks for switch point (limit value/actual value)

High or low alarm can be set

■ Hysteresis from 0 ... 60 % of measuring range can be set

EMC per NAMUR NE21

### **Transmitter indicator**



Compact design

- Simple mounting
- High accuracy (output 0.2 %, input 0.05 %)
- EMC resistant

### Field case IP 65 available

### **Contact protection relay**



2-channel

- 1 potential-free relay output per channel
- Switching state indication (yellow LED)
- Effective direction reversible
- Cable break monitoring (red LED)
- Control circuits Ex ia

### **Bypass level indicator**

The magnetic field of the radial-symmetric magnetic system positioned in the float at submersion height activates the magnetic roller indicator attached to the outside of

the bypass chamber as well as the switching and measuring elements. The magnetic field of the radial-symmetric magnetic system positioned in the float at submersion height activates the magnetic roller indicator attached to the outside of the bypass chamber as well as the switching and measuring elements.

### **Magnetic float switch**

A float with a built-in magnetic system moves, with the level of the medium to be measured, on a guide tube which has one or more reed switch contacts built into it. The magnet

actuates the contacts at the pre-set switching heights and thus allows individual levels to be monitored. The simple and proven operation principle is suitable for a very wide range of applications. It works independently of foaming, conductivity, dielectric, pressure, vacuum, temperature, vapours, condensation, bubble formation, boiling effects and vibrations.

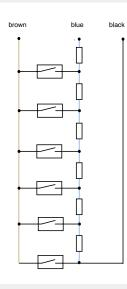
### Level sensor

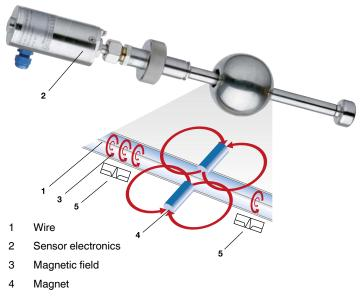
These level sensors work on the float principle with magnetic transmission.

The float's magnetic system in the guide tube actuates a resistance measuring chain that corresponds to a 3-wire potentiometer circuit.

The measurement voltage generated by this is proportional to the fill level and finely-stepped as a result of the contact separation of the measuring chain and is thus virtually continuous. Resolutions between 5 and 18 mm are available depending on the requirements.

Internal circuit diagram Resistance measuring chain





5 Torsional wave

### Magnetostrictive level measurement

These level sensors are used as measured value pick-ups for the continuous recording of liquid levels, and are based on determining the position of a magnetic float according to the magnetostrictive principle.

The measuring process is triggered by a current impulse. This current produces a circular magnetic field (3) along a wire (1) made of magnetostrictive material fixed in the probe tube. At the point being measured (liquid level) there is a float with permanent magnets (4) acting as a position transducer. This magnetic field of the float tensions the wire. The superposition of these two magnetic fields triggers a mechanical wave (5) in the wire. This is converted into an electrical signal at the end of the wire in the sensor housing (2) by a piezoceramic converter. The measured propagation delay enables the origination point of the mechanical wave, and thus the float position, to be determined with high accuracy.

### WIKA worldwide

### Europe

Austria WIKA Messgerätevertrieb Ursula Wiegand GmbH & Co. KG Perfektastr. 83 1230 Vienna Tel. +43 1 8691631 Fax: +43 1 8691634 info@wika.at www.wika.at

#### Belarus WIKA Belrus

UI. Zaharova 50B, Office 3H 220088 Minsk Tel. +375 17 2945711 Fax: +375 17 2945711 info@wika.bv www.wika.by

#### Benelux

WIKA Benelux Industrial estate De Berk Newtonweg 12 6101 WX Echt Tel. +31 475 535500 Fax: +31 475 535446 info@wika.nl www.wika.nl

Bulgaria WIKA Bulgaria EOOD Akad.Ivan Geshov Blvd. 2E Business Center Serdika, office 3/104 1330 Sofia Tel. +359 2 82138-10 Fax: +359 2 82138-13 info@wika.bg www.wika.bg

#### Croatia

WIKA Croatia d.o.o. Hrastovicka 19 10250 Zagreb-Lucko Tel. +385 1 6531-034 Fax: +385 1 6531-357 Fax: info@wika.hr www.wika.hr

#### Finland

WIKA Finland Ov Melkonkatu 24 00210 Helsinki Tel. +358 9 682492-0 Fax: +358 9 682492-70 info@wika.fi www.wika.fi

France WIKA Instruments s.a.r.l. Parc d'Affaires des Bellevues 8 rue Rosa Luxembourg 95610 Eragny-sur-Oise Tel. +33 1 343084-84 Fax: +33 1 343084-94 info@wika.fr www.wika.fr

63911 Klingenberg Tel. +49 9372 132-0 Fax: +49 9372 132-406 info@wika.de www.wika.de

Italy WIKA Italia S.r.I. & C. S.a.s. Via G. Marconi 8 20020 Arese (Milano) Tel. +39 02 93861-1 Fax: +39 02 93861-74 info@wika it www.wika.it

#### Poland

WIKA Polska spółka z ograniczoną odpowiedzialnością sp. k. UI. Legska 29/35 87-800 Wloclawek +48 54 230110-0 +48 54 230110-1 info@wikapolska.pl www.wikapolska.pl

#### Romania

WIKA Instruments Romania S.R.L. 050897 Bucuresti Calea Rahovei Nr. 266-268 Corp 61, Etaj 1 Tel. +40 21 4048327 Fax: +40 21 4563137 info@wika.ro www.wika.ro

#### Russia ZAO WIKA MERA Wjatskaya Str. 27, Building 17 Office 205/206 127015 Moscow Tel. +7 495-648018-0 Fax: +7 495-648018-1 info@wika.ru www.wika.ru

Serbia WIKA Merna Tehnika d.o.o. Sime Solaie 15 
 11060 Beograd

 Tel.
 +381 11 2763722

 Fax:
 +381 11 753674
 info@wika.rs www.wika.rs

### Spain Instrumentos WIKA S.A.U. C/Josep Carner, 11-17 08205 Sabadell Barcelona Tel. +34 933 9386-30 Fax: +34 933 9386-66 info@wika.es www.wika.es

Switzerland MANOMETER AG Industriestrasse 11 6285 Hitzkirch +41 41 91972-72 +41 41 91972-73 Tel Fax: info@manometer.ch www.manometer.ch

### Turkey

WIKA Instruments Istanbul Basinc ve Sicaklik Ölcme Cihazlari Ith. Ihr. ve Tic. Ltd. Sti. Bayraktar Bulvari No. 17 34775 Yukari Dudullu - Istanbul Tel. +90 216 41590-66 Fax: +90 216 41590-97 info@wika.com.tr www.wika.com.tr

### Ukraine TOV WIKA Prylad M. Raskovoy Str. 11, A PO 200 02660 Kyiv Tel. +38 044 4968380 Fax: +38 044 4968380 info@wika.ua www.wika.ua

Tel. +44 1737 644-008 Fax: +44 1737 644-403 info@wika.co.uk www.wika.co.uk

#### Mexico Instrumentos WIKA Mexico S.A. de C.V. Viena 20 Ofna 301 Col. Juarez, Del. Cuauthemoc 06600 Mexico D.F. Tel. +52 55 50205300 Fax: +52 55 50205300 ventas@wika.com www.wika.com.mx

### Asia

North America

WIKA Instruments Ltd.

Head Office 3103 Parsons Road

USA WIKA Instrument, LP

1000 Wiegand Boulevard Lawrenceville, GA 30043 Tel. +1 770 5138200 Fax: +1 770 3385118

WIKA Process Solutions, LP.

950 Hall Court Deer Park, TX 77536 Tel. +1 713 47500-22 Fax: +1 713 47500-11

info@wikahouston.com www.wika.com

Mensor Corporation 201 Barnes Drive San Marcos, TX 78666 Tel. +1 512 396-4200 Fax: +1 512 396-1820

sales@mensor.com

www.mensor.com

Latin America

Argentina WIKA Argentina S.A. Gral. Lavalle 3568 (B1603AUH) Villa Martelli

Buenos Aires Tel. +54 11 47301800 Fax: +54 11 47610050

WIKA do Brasil Ind. e Com. Ltda

+55 15 34599700 +55 15 32661650

Las Condes - Santiago de Chile Tel. +56 2 365-1719 info@wika.cl

Instrumentos WIKA Colombia S.A.S.

Dorado Plaza, Avenida Calle 26 No. 85D – 55

Local 126 y 126 A Bogotá – Colombia Tel. +57 1 744 3455 info@wika.co

Av. Ursula Wiegand, 03 CEP 18560-000 Iperó - SP

vendas@wika.com.br

Av. Coronel Pereira 72

www.wika.com.br

Chile WIKA Chile S.p.A

Oficina 101

www.wika.cl

Colombia

www.wika.co

info@wika.com.ar

Brazil

Tel.

/w.wika.com.a

Canada

www.wika.ca

info@wika.com

www.wika.com

Azerbaijan WIKA Azerbaijan LLC Caspian Business Center 9th floor 40 J.Jabbarli str. Edmonton, Alberta, T6N 1C8 Tel. +1 780 4637035 Fax: +1 780 4620017 info@wika.ca AZ1065 Baku Tel. +994 12 49704-61 Fax: +994 12 49704-62 info@wika.az www.wika.az

### China WIKA Instrumentation Suzhou Co., Ltd. 81, Ta Yuan Road, SND Suzhou 215011 Tel. +86 512 6878 8000 Fax: +86 512 6809 2321 info@wika.cn www.wika.com.cn

India WIKA Instruments India Pvt. Ltd. Village Kesnand, Wagholi Pune - 412 207 Tel. +91 20 66293-200 Fax: +91 20 66293-325 sales@wika.co.in www.wika.co.in

### WIKA Instrumentation Pars Kish (KFZ) Ltd. Apt. 307, 3rd Floor 8-12 Vanak St., Vanak Sq., Tehran Tel. +98 21 88206-596 Fax: +98 21 88206-623 info@wika.ir www.wika.ir

**Japan** WIKA Japan K. K. MG Shibaura Bldg. 6F 1-8-4, Shibaura, Minato-ku Tokyo 105-0023 Tel. +81 3 5439-6673 Fax: +81 3 5439-6674 info@wika.co.jp www.wika.co.jp

### Kazakhstan Kazakhstan TOO WIKA Kazakhstan Raimbekstr. 169, 3rd floor 050050 Almaty Tel. +7 727 2330848 Fax: +7 727 2789905 info@wika.kz www.wika.kz

Korea WIKA Korea Ltd. 39 Gajangsaneopseo-ro Osan-si Gyeonggi-do 447-210 Tel. +82 2 86905-05 Fax: +82 2 86905-25 info@wike ac tr info@wika.co.kr www.wika.co.kr

#### Malaysia

WIKA Instrumentation M Sdn. Bhd. WIKA Instrumentation M Sdn. No. 27 & 29 Jalan Puteri 5/20 Bandar Puteri Puchong 47100 Puchong, Selangor Tel. +60 3 806310-80 Fax: +60 3 806310-70 info@wika.com.my www.wika.com.mv

Philippines WIKA Instruments Philippines, Inc. 
 WiKA Instruments Philippines

 Unit 102 Skyway Twin Towers

 351 Capt. Henry Javier St.

 Bgy. Oranbo, Pasig City 1600

 Tel.
 +63 2 234-1270

 Fax:
 +63 2 695-9043
 info@wika.com.ph www.wika.com.ph

Singapore WIKA Instrumentation Pte. Ltd. 13 Kian Teck Crescent 628878 Singapore Tel. +65 6844 5506 Fax: +65 6844 5507 info@wika.com.sq www.wika.com.sc

Taiwan WIKA Instrumentation Taiwan Ltd. Min-Tsu Road, Pinjen 32451 Taoyuan Tel. +886 3 420 6052 Fax: +886 3 490 0080 info@wika.com.tw www.wika.com.tw

#### Thailand

WIKA Instrumentation Corporation 
 Virka instantination Corporation

 (Thailand) Co., Ltd.

 850/7 Ladkrabang Road, Ladkrabang

 Bangkok 10520

 Tel.
 +66 2 32668-73

 Fax:
 +66 2 32668-74
 info@wika.co.th www.wika.co.th

#### Africa / Middle East

Egypt WIKA Near East Ltd. Villa No. 6, Mohamed Fahmy Elmohdar St. - of Eltayaran St. 1st District - Nasr City - Cairo Tel. +20 2 240 13130 Fax: +20 2 240 13113 info@wika.com.eq www.wika.com.ec

#### Namibia

WIKA Instruments Namibia Ptv Ltd. P.O. Box 31263 Pionierspark Windhoek Tel. +26 4 61238811 Fax: +26 4 61233403 info@wika.com.na www.wika.com.na

### South Africa WIKA Instruments Pty. Ltd.

Chilvers Street, Denver Johannesburg, 2094 Tel. +27 11 62100-00 Fax: +27 11 62100-59 sales@wika.co.za www.wika.co.z

#### United Arab Emirates

WIKA Middle East FZE Warehouse No. RB08JB02 P.O. Box 17492 Jebel Ali, Dubai Tel. +971 4 883-9090 Fax: +971 4 883-9198 info@wika.ae www.wika.ae

### Australia

Australia WIKA Australia Pty. Ltd. Unit K, 10-16 South Street Rydalmere, NSW 2116 Tel. +61 2 88455222 Fax: +61 2 96844767 sales@wika.com.au www.wika.com.au

#### New Zealand

New Zealand WIKA Instruments Limited Unit 7 / 49 Sainsbury Road St Lukes - Auckland 1025 Tel. +64 9 8479020 Fax: +64 9 8465964 info@wika.co.nz www.wika.co.nz

Alexander-Wiegand-Straße 30 · 63911 Klingenberg · Germany Tel. +49 9372 132-0 · Fax +49 9372 132-406 info@wika.de · www.wika.de



WIKAI